

~ Empowering Young Women ~

(Affiliated to C.C.S. University, Meerut)

Re-accredited by NAAC with A Grade in 2<sup>nd</sup> Cycle 2015

CPE Status; College of Excellence: 2010

### Analysis of Alumni's feedback regarding Curriculum

# **Academic Session 2023-24**

We are collecting feedback from our Alumni personally. We have designed a special feedback form regarding to the curriculum, course outcomes and other important aspects. we are also collecting feedback from alumni on course content, Teaching learning process and evaluation system. it is the tradition of the college to involve alumni in its activities. We believe that alumni feedback is an important source of information for betterment and development of the institution.

## Methodology

The feedback from students on design and review of curriculum was obtained through structured questionnaire which included 12 questions on various aspects of curriculum. A five point Likert scale has been used with weights assigned from 1 to 5 to different levels as follows:

- 1. Strongly Disagree
- 2. Disagree
- 3. Neutral
- 4. Agree
- 5. Strongly Disagree

The Range of each order or level is determined by the following formula: (Highest point in Likert Scale- Lowest point in Likert Scale)/ Number of levels used

Therefore, Range= (5-1)/5=4/5=0.8

Range for 'Strongly Disagree' is

Range for 'Disagree' is

1.0 to 1.8

Range for 'Disagree' is

1.8 to 2.6

Range for 'Neutral' is

2.6 to 3.4

Range for 'Agree' is

3.4 to 4.2

Range for 'Strongly Agree' is

4.2 to 5.0





~ Empowering Young Women ~

(Affiliated to C.C.S. University, Meerut)

Re-accredited by NAAC with A Grade in 2<sup>nd</sup> Cycle 2015

CPE Status; College of Excellence: 2010

# **Data Analysis and Interpretation** 2023-2024

Following is the tabular analysis of each question showing no. of alumni's responses on five point Likert scale, percentage of alumni's responses, weighted score and weighted mean score of each question.

#### Q.1: - The course was well structured to achieve learning outcomes.

Responses	Strongly Disagree 1	Disagree 2	Neutral 3	Agree 4	Strongly Agree 5	Total
No. of students	1	2	6	86	41	136
Percentage	0.7	1.5	4.4	63.2	30.2	100
Weighted score		4	18	344	205	572
Weighted	1/2	-	1.00			4.20
Mean Score		्र त्यहि	= 1 N	18		

The results to question 1 are presented below in diagram as shown in fig.1

1.The course was well structured to achieve learning outcomes. पाठ्यक्रम को सीखने के परिणामों के अनुरूप संरचित किया गया था।

136 responses

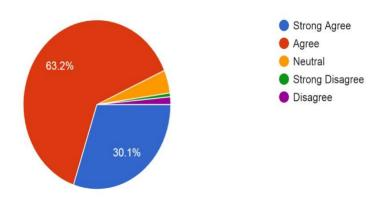




Figure (1)



~ Empowering Young Women ~

(Affiliated to C.C.S. University, Meerut)

Re-accredited by NAAC with A Grade in 2<sup>nd</sup> Cycle 2015

CPE Status; College of Excellence: 2010

# Q.2: - The course was well organized with respect to subject e. g. teaching hours and subject content etc.

Responses	Strongly	Disagree	Neutral	Agree	Strongly	Total
	Disagree	2	3	4	Agree	
	1				5	
No. of students	1	1	13	92	29	136
Percentage	0.7	0.7	9.6	67.6	21.3	100
Weighted	1	2	39	368	145	555
score						
Weighted						4.08
Mean Score						

The results to question 2 are presented below in diagram as shown in fig.2



2. The course was well organized with respect to subject e.g. teaching hours and subject content etc. पाठ्यक्रम को शिक्षण के समय एवं विषय सामग्री के अनुरूप व्यवस्थित किया गया था। 136 responses

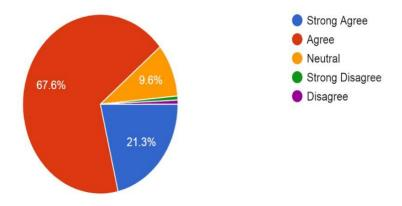


Figure (2)





~ Empowering Young Women ~

(Affiliated to C.C.S. University, Meerut)

Re-accredited by NAAC with A Grade in 2<sup>nd</sup> Cycle 2015

CPE Status; College of Excellence: 2010

#### Q.3: - The curriculum was need based.

Responses	Strongly Disagree 1	Disagree 2	Neutral 3	Agree 4	Strongly Agree 5	Total
No. of students	3	1	14	82	36	136
Percentage	2.2	0.7	10.3	60.2	26.5	100
Weighted	3	3	42	328	180	556
score						
Weighted						4.08
Mean Score						

The results to question 3 are presented below in diagram as shown in fig.3

व्यक्टि में

3. The curriculum was need based. पाठ्यक्रम आवश्यकतानुसार था। <sup>136</sup> responses

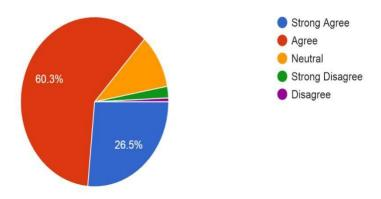


Figure (3)



Principal Stational Mahila (P.G.) College Meerut



~ Empowering Young Women ~

(Affiliated to C.C.S. University, Meerut)

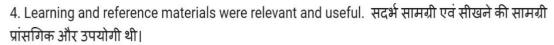
Re-accredited by NAAC with A Grade in 2<sup>nd</sup> Cycle 2015

CPE Status; College of Excellence: 2010

# Q.4: - Learning and reference materials were relevant and useful.

Responses	Strongly Disagree 1	Disagree 2	Neutral 3	Agree 4	Strongly Agree 5	Total
No. of students	3	1	14	89	29	136
Percentage	2.2	0.7	10.3	65.4	21.3	100
Weighted	3	2	42	356	145	548
score						
Weighted						4.02
Mean Score						

The results to question 4 are presented below in diagram as shown in fig.4



136 responses

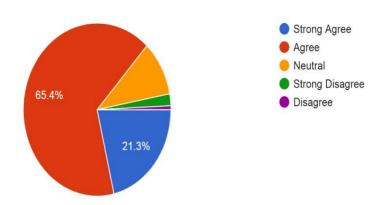


Figure (4)





~ Empowering Young Women ~

(Affiliated to C.C.S. University, Meerut)

Re-accredited by NAAC with A Grade in 2<sup>nd</sup> Cycle 2015

CPE Status; College of Excellence: 2010

# Q.5: - The books prescribed as reference materials were relevant, updated and appropriate.

Responses	Strongly Disagree 1	Disagree 2	Neutral 3	Agree 4	Strongly Agree 5	Total
No. of students	2	3	17	80	34	136
Percentage	1.5	2.2	12.5	58.8	25	100
Weighted	2	6	51	320	170	549
score						
Weighted						4.03
Mean Score						



5. The books prescribed as reference materials were relevant, updated and appropriate. सदर्भ सामग्री के रूप में निर्धारीत प्स्तक प्रासंगिक नवीन एवं उपयुक्त थी।

136 responses

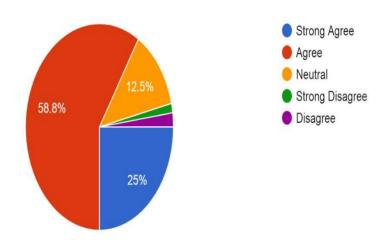


Figure (5)



Principal Stational Mahila (P.G.) College Meerut



~ Empowering Young Women ~

(Affiliated to C.C.S. University, Meerut)

Re-accredited by NAAC with A Grade in 2<sup>nd</sup> Cycle 2015

CPE Status; College of Excellence: 2010

#### Q.6: - The classroom environment was pleasant and supportive.

Responses	Strongly Disagree 1	Disagree 2	Neutral 3	Agree 4	Strongly Agree 5	Total
No. of students	2	2	13	81	38	136
Percentage	1.5	1.5	9.5	59.5	27.9	100
Weighted	2	4	39	324	190	559
score						
Weighted						4.11
Mean Score						

The results to question 6 are presented below in diagram as shown in fig.6

6. The classroom environment was pleasant and supportive. कक्षा का वातावरण सुखद और सहायक था। 136 responses

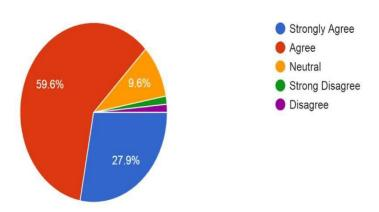


Figure (6)





~ Empowering Young Women ~

(Affiliated to C.C.S. University, Meerut)

Re-accredited by NAAC with A Grade in 2<sup>nd</sup> Cycle 2015

CPE Status; College of Excellence: 2010

# Q.7: - The curriculum has enhanced your knowledge, skills and competencies.

Responses	Strongly Disagree 1	Disagree 2	Neutral 3	Agree 4	Strongly Agree 5	Total
No. of students	1	1	6	82	46	136
Percentage	0.7	0.7	4.4	60.3	33.8	100
Weighted score	1	2	18	328	230	579
Weighted						4.25
Mean Score						

The results to question 7 are presented below in diagram as shown in fig.7

7. The curriculum has enhanced your knowledge, skills and competencies. पाठ्यक्रम ने आपके ज्ञान, कौशल और दक्षताओं को बढ़ाया।

136 responses

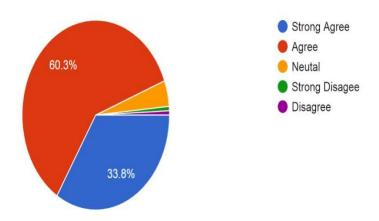


Figure (7)







(Affiliated to C.C.S. University, Meerut)

Re-accredited by NAAC with A Grade in 2<sup>nd</sup> Cycle 2015

CPE Status; College of Excellence: 2010

# Q.8: - The prerequisite and basic knowledge of the curriculum was achievable for the employability.

Responses	Strongly Disagree 1	Disagree 2	Neutral 3	Agree 4	Strongly Agree 5	Total
No. of	4	2	14	88	28	136
students						
Percentage	2.9	1.5	10.3	64.7	20.5	100
Weighted	4	4	42	352	140	542
score						
Weighted						3.98
Mean Score		195	तान्त्र प्रत	12		

The results to question 8 are presented below in diagram as shown in fig.8

8. The prerequisite and basic knowledge of the curriculum was achievable for the employability. पाठ्यक्रम का आधार एवं मौलिक ज्ञान रोजगारपरक था।

136 responses

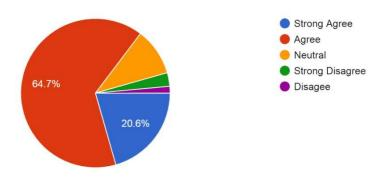


Figure (8)



Principal Stational Mahila (P.G.) College Meerut



~ Empowering Young Women ~

(Affiliated to C.C.S. University, Meerut)

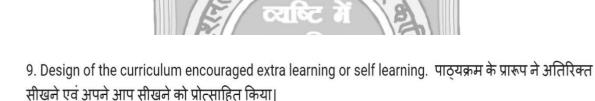
Re-accredited by NAAC with A Grade in 2<sup>nd</sup> Cycle 2015

CPE Status; College of Excellence: 2010

#### Q.9: - Design of the curriculum encouraged extra learning or self-learning.

Responses	Strongly Disagree 1	Disagree 2	Neutral 3	Agree 4	Strongly Agree 5	Total
No. of	1	3	12	86	34	136
students						
Percentage	0.7	2.2	8.8	63.2	25	100
Weighted	1	6	36	344	170	557
score						
Weighted						4.09
Mean Score						

The results to question 9 are presented below in diagram as shown in fig.9



136 responses

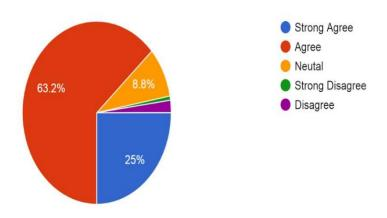


Figure (9)





~ Empowering Young Women ~

(Affiliated to C.C.S. University, Meerut)

Re-accredited by NAAC with A Grade in 2<sup>nd</sup> Cycle 2015

CPE Status; College of Excellence: 2010

# Q.10: - The course content was adequate in relation to expected course outcomes.

Responses	Strongly Disagree 1	Disagree 2	Neutral 3	Agree 4	Strongly Agree 5	Total
No. of students	1	2	7	101	25	136
Percentage	0.7	1.5	5.1	74.3	18.3	100
Weighted score	1	4	21	404	125	555
Weighted						4.0
Mean Score						

The results to question 10 are presented below in diagram as shown in fig.10

10 The course content was adequate in relation to expected course outcomes (Cos). पाठ्यक्रम सामग्री अपेक्षित पाठ्यक्रम के संबंध में पर्याप्त थी।

136 responses

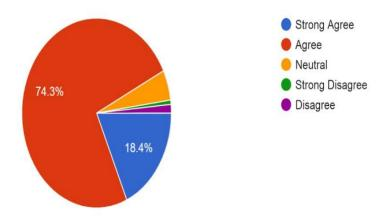


Figure (10)





~ Empowering Young Women ~

(Affiliated to C.C.S. University, Meerut)

Re-accredited by NAAC with A Grade in 2<sup>nd</sup> Cycle 2015

CPE Status; College of Excellence: 2010

#### **Conclusion**

Following Table and Diagram Present Weighted Mean Score on Various Questions

**Table 11: Weighted Mean Score of Questions** 

Question		Weighted
No.	Statement of the Questions	Mean
		Score
1	The course was well structured to achieve learning	4.20
	outcomes.	
2	The course was well organized with respect to subject e.g. teaching hours and subject content etc.	4.08
3	The curriculum was need based.	4.08
4	Learning and reference materials were relevant, updated and appropriate.	4.02
5	The books prescribed as reference materials were relevant, updated and appropriate.	4.03
6	The curriculum has enhanced your knowledge, skills and competencies.	4.11
7	The curriculum has enhanced your knowledge, skills and competencies.	4.25
8	The perquisite and basic knowledge of the curriculum was achievable for the employability.	3.98
9	Design of the curriculum encouraged extra learning or self-learning.	4.09
10	The course content was adequate in relation to expected course outcomes.	4.00



Principal State of Principal Sta



~ Empowering Young Women ~

(Affiliated to C.C.S. University, Meerut)

Re-accredited by NAAC with A Grade in 2<sup>nd</sup> Cycle 2015

CPE Status; College of Excellence: 2010

## **Average Weighted Mean Score = 4.08**

Table (11) and figure (11) shows that the average of Weighted Mean Score of all questions is 4.33 which lies between Likert range 3.4 to 4.2, that is the Range for 'Agree' from which it can be concluded that on an average agree that the curriculum, content and syllabus designed by the college and its future prospects are adequate, updated and relevant to present employment scenario and enhance their knowledge and skills.

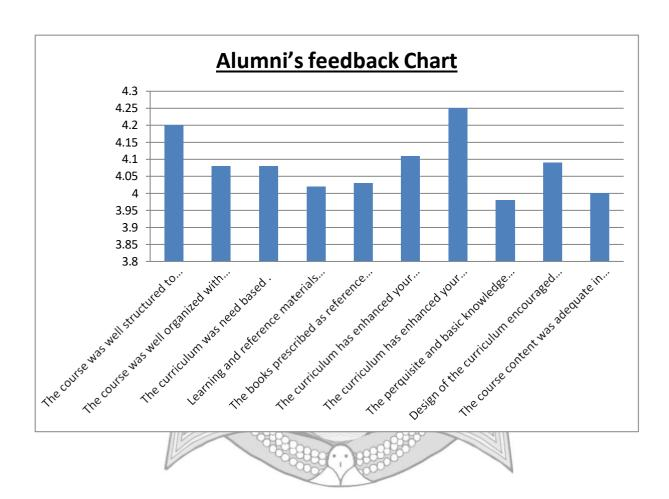


Figure (11)

